DC Contactor

SDC15-100A DC Contactor



USES

The product has one normally open contact, which is suitable for electric control systems such as electric pump, oil pump, lifting coaming, construction machinery, crane and so on

SDC15	-100A	-H	-W	- 🗖	/24V
<u></u>		<u> </u>	<u> </u>		<u>/</u>
1	2	3	4	5	6
<u>SDC15</u> 1	<u>-100A</u> 2	- -	<u>-W</u> 4	5	<u>/24V</u> 6

- 1 Product type
- 2 Rated current
- 3 Mounting bracket type: None H arc (default), M Horizontal
- 4 Coil outgoing mode: P: 6.3 insert, W: M5 screw
- 5 INT Intermittent(default) ;CO Continuous
- 6 Coil rated voltage: 6V,12V,24V,36V,48V,60V,72V,84V,120V,150V,220V etc.

USE OF THE ENVI	RONMENT	ORDER INSTRUCTION	
Contact lead M8 tightening	>9.0 appropriate	U.N.W.	570g
Coil lead M5 tightening torque	Screw>0.8 appropriate, spade	Package QTY.	50 PCS
Ambient temperature	-25~+70 ℃		·
Relative humidity	+20℃ 98%		
Vibration freq. atthe fixed	3G, 1 \sim 50Hz amplitude 0.5mm		
Concussion	(60 \sim 100) time/minute \sim		
Altitude	2000m		
Installation direction	Random	Mounting bracket type	None - H arc (default), M
International Protection	IP55 (According IEC60947)		Horizontal

ORDER FORM DESCRIPTION

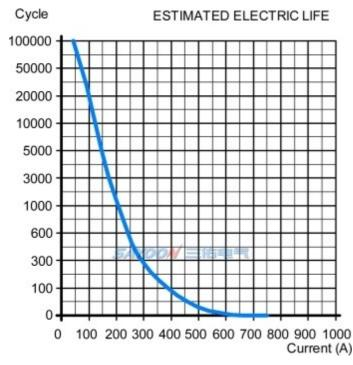
When ordering, please state the following: name, full model, control coil voltage specification, installation frame type, whether with auxiliary contact, order quantity. For example: DC Contactor SDC15-100A/24V 100pcs, indicating the load rated current 100A, without auxiliary contact, default mounting bracket, coil control voltage 24V purchase 100pcs. Special voltage specification products, such as user needs can be special order.

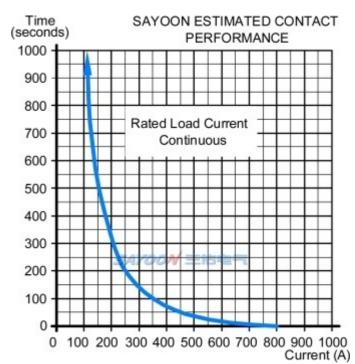
TECHNICAL PARAMETERS

(Version 1.60)

SAYOON Product Type	SDC15-100A
Contact form	1 NO
Coil Rated voltage (DC V)	6V,12V,24V,36V,48V,60V,72V,84V,120V,150V,220V etc.
Contact voltage (DC V)	≤80V
Rated load current of contact 48V circuit (DC-1)	100A
Typical voltage drop across contacts per 100A	≯80mV
The cooling pull-in voltage at (20±5) $^\circ\!\mathrm{C}$ (V)	⇒70%
The cooling drop-out voltage at (20±5) $^\circ\!\mathrm{C}$ (V)	⇒35%,<5%
Working voltage range of 40 $^\circ\!\!\mathrm{C}$ coil	0.8-1.2Us
Drop-out time (n/o contacts to open)	30ms
Pull-in time (n/o contacts to close)	5ms
Maximum bounce time for contact connection	10ms
Maximum bounce time for contact disconnection	3ms
Insulation Resistance	20ΜΩ
Electric strength to resist	50Hz/60Hz 1000VAC 1minute
Typical fault currents which can be ruptured	600A/5ms at 48V DC
Coil power (W)	IN: 18-30(default)/CO: 9-15
Temperature rise of coil (K)	≤80
Temperature rise on outgoing terminal (K)	≤65
Electrical life	20,000 times
Mechanical life	300,000 times
Work specification	Intermittent (default) or Continuous

LOAD CHARACTERISTIC CURVE



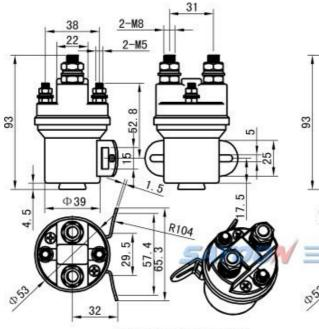


OTHER TECHNICAL PARAMETERS

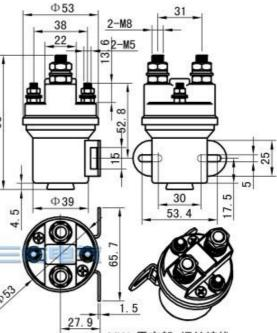
Contact material	Ag alloy
Load terminal type	M8 Screw
Coil terminal type	M5 Screw or 6.3mm spade terminals
Testing organization certification	CE,FCC

Note: As regarding to the different using environments of customers which requires different focus of the functions, and in order to improve the comprehensive properties of our products, sayoon may adjust the coil parameters, temperature rise and so on. The above parameters are for reference only, For details, please refer to the guidelines for selection and use of the SAYOON DC contactor.

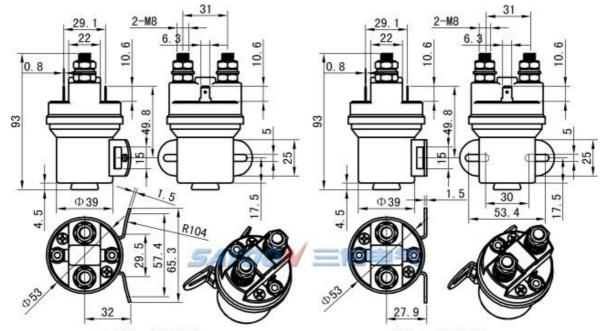
INSTALLATION DIAGRAM



HW 圆弧支架 螺丝接线 HW Arc fixing method, thread



MW 平支架 螺丝接线 MW Flat support, thread

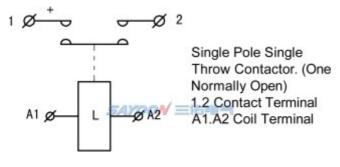


HP 圆弧支架 插片接线 HP Arc fixing method, Spade terminals

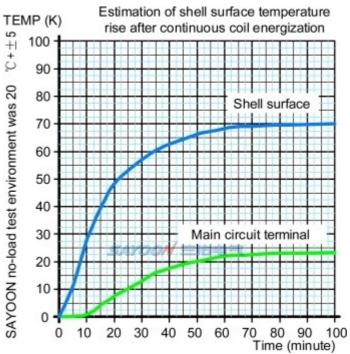
MP 平支架 插片接线 MP Flat support, Spade terminals



WIRING DIAGRAM



TEMPERATURE RISE CURVE



FEATURES

Suitable for electric forklift, battery cars, tractors, excavators, brick machine, cleaning vehicles, automotive air-conditioning, communication power supply, uninterruptible power supply, power supply switches such as electroplating electronic control system control circuit, has the advantages of small volume, large load capacity, long service life, easy maintenance and other characteristics, welcomed by users. The products in accordance with the standard of the JB2286-78, JB3974-85, YD / 585-92, YD / T512-92 requirements; the plant and related test unit test, meet the standard requirements, the user use for many years, the maximum to meet user needs, quality and reliable.

3D NUMERICAL AND MODELING INTERACTIVE DISPLAY

SDC15-100A-H-P:	http://www.sayoon.com/en/v3d/p.html?type=sdc15-100a-hp
SDC15-100A-H-W:	http://www.sayoon.com/en/v3d/p.html?type=sdc15-100a-hw
SDC15-100A-M-P:	http://www.sayoon.com/en/v3d/p.html?type=sdc15-100a-mp
SDC15-100A-M-W:	http://www.sayoon.com/en/v3d/p.html?type=sdc15-100a-mw