











HV DC Contactoi

SEV50AD HV DC Contactor



USES

The utility model has the advantages that the utility model is provided with one normally open contact, which is suitable for charging piles, electric four wheeled vehicles, new energy vehicles, energy saving and environmental protection systems, road traffic lighting systems, programmable power supply and uninterruptible power supply equipment.

SEV	<u>50</u>	<u>A</u>	<u>D</u>	<u>X</u>	<u>L</u>	<u> </u>	<u>/12V</u>
1	2	3	4	5	6	7	8

- 1 Product type
- 2 Rated current
- 3 Circuit structure: A normally open; B normally closed
- 4 Coil type: D single coil; K Two joint magnetic retention(Single coil, Two joint self-locking); 2K Three joint magnetic retention(Double coil, Three joint self-locking)
- 5 Coil outgoing mode: X Wire (390mm); O Other
- 6 Mounting bracket type: L Vertical(default)
- 7 Other special functions: V with capacitive type load; N no polarity
- 8 Coil rated voltage: 6V,12V,24V,36V,48V,60V,72V,84V,120V,150V etc.

USE OF THE ENVIRONMENT

ORDER INSTRUCTION

Contact lead M5 tightening	≯2.5 appropriate	U.N.W.	145g
Coil lead mode	Wire dipping tin	Package QTY.	50PCS
Ambient temperature	-40~+85℃		
Relative humidity	+20℃ 98%		
Vibration freq. atthe fixed	3G, 1 \sim 50Hz amplitude 0.5mm		
Concussion	(60 \sim 100) time/minute ς		
Altitude	2000m		
Installation direction	Random	Mounting bracket type	L Vertical(default)
International Protection	IP68		

ORDER FORM DESCRIPTION









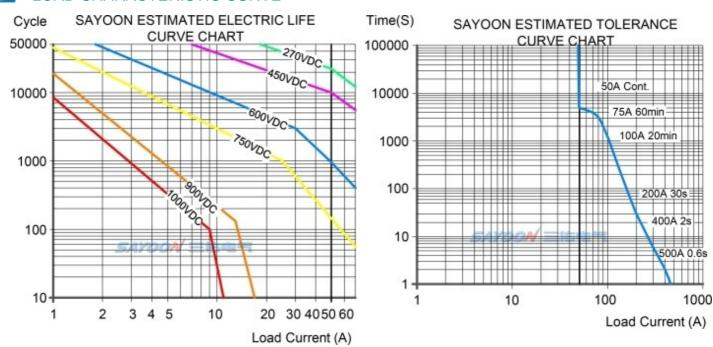


TECHNICAL PARAMETERS

(Version 2.93)

SAYOON Product Type	SEV50AD		
Contact form	1 NO(SPST-NO) or 1NC(SPST-NC)		
Coil Rated voltage (DC V)	6V,12V,24V,36V,48V,60V,72V,84V,120V,150V etc.		
Contact voltage (DC V)	5-1000V		
Contact circuit rated load current (DC-1)	50A		
Typical voltage drop across contacts per 50A	≤80mV		
The cooling pull-in voltage at (20±5)°C (V)	≤70%		
The cooling drop-out voltage at (20±5)℃ (V)	≤35%, ≥5%		
Working voltage range of 40°C coil	0.8-1.2Us		
Drop-out time (n/o contacts to open)	20ms		
Pull-in time (n/o contacts to close)	10ms		
Maximum bounce time for contact connection	10ms		
Maximum bounce time for contact disconnection	7ms		
Insulation Resistance	100ΜΩ		
Electric strength to resist	50Hz/60Hz 1800VAC 1minute		
Typical fault currents which can be ruptured	500A/5ms at 48V DC		
Coil power (W)	2-7		
Temperature rise of coil (K)	≤55		
Temperature rise on outgoing terminal (K)	≤65		
Electrical life	Reference load characteristic curve		
Mechanical life	300,000 times		
Work specification	Continuous		
Contact material	Alloy		
Inrush time (max)	130ms		
Maximum switching current	400A 320VDC (more than once)		
Maximum switching power	130kW		
Load terminal type	M5 Screw		

LOAD CHARACTERISTIC CURVE











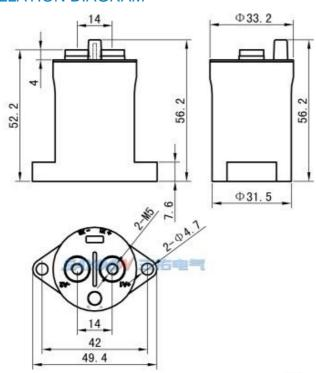


OTHER TECHNICAL PARAMETERS

Coil terminal type	0.3 square silicone wire, 390mm long
Testing organization certification	CCC,CE,FCC,RoHS

Note: As regarding to the different using environments of customers which requires different focus of the functions, and in order to improve the comprehensive properties of our products, sayoon may adjust the coil parameters, temperature rise and so on. The above parameters are for reference only, For details, please refer to the guidelines for selection and use of the SAYOON DC contactor.

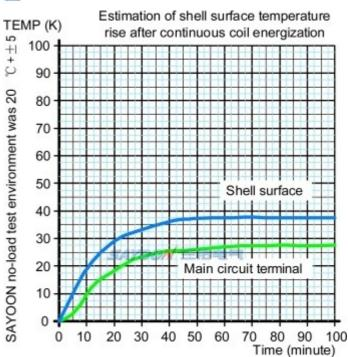
INSTALLATION DIAGRAM



WIRING DIAGRAM

Single Pole Single Throw Contactor. (One Normally Open) +A1.-A2 Main Contact Terminal +X1.-X2 Coil Terminal

TEMPERATURE RISE CURVE







SEVEDADAEIS, HUSXIMMM. POLOGIE REPUBLICANO PROPERTY PROPE













Suitable for new energy electric vehicles, charging facilities, photovoltaic, wind power generation systems, automotive air conditioning, communication power, UPS, power and other electrical control circuit of the switch control, with small size, large load capacity, no spark, long service life, maintenance simple and other characteristics, by users. 1 DC high voltage power: the product cavity filled with rare mixed gas, arc cooling capacity, 2 control load capacity: with 30A-1000A, working voltage range of 5-1000VDC load capacity; 3 safety: insulation structure, can be in flammable or hazardous environment work, coil and contacts will not oxidation and pollution; 4, compared with similar products small size, light weight, power consumption. The product in accordance with the standard JB2286-78, JB3974-85, YD / 585-92, YD / T512-92 requirements, after the factory and relevant test unit test, meet the requirements of the standard specification, users use

ZHEJIANG SAYOON ELECTRIC CO.,LTD. Tel:++86-577-62620700 62620707 62626292 http://www.sayoon.com E-Mail: sayoon@sayoon.com