DC Contactor

SR6 DC Contactor

(m)



USES

The product has one normally open contact, which is suitable for short-time high current load start-up. It is usually used for automobile start-up and warm air drive.

2 Coil rated voltage: 6V,12V,24V,36V,48V,60V,72V,84V,120V,150V,220V etc.

USE OF THE ENVIRONMENT		ORDER INSTRUCTION	
Contact lead M10 tightening	ightarrow4.5 appropriate	U.N.W.	219g
Coil lead-out torque (N.m)	ightarrow0.8 appropriate	Package QTY.	60 PCS
Ambient temperature	-25~+70 ℃	Meas.(cm)	53.5*21.5*19.5
Relative humidity	+20℃ 98%		
Vibration freq. atthe fixed	3G, 1 \sim 50Hz amplitude 0.5mm		
Concussion	(60 \sim 100) time/minute \sim		
Altitude	2000m		
Installation direction	Random	Mounting bracket type	Vertical
International Protection	IP40 (According IEC60947)		

ORDER FORM DESCRIPTION

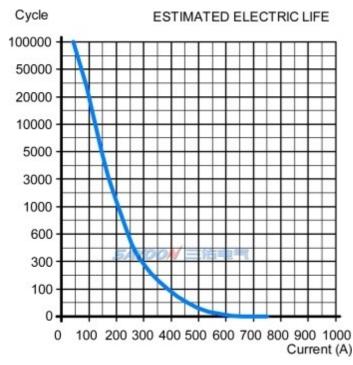
When ordering, please state the following: name, full model, control coil voltage specification, installation frame type, whether with auxiliary contact, order quantity. For example: DC Contactor SR6/24V 100pcs, indicating the load rated current 150A, without auxiliary contact, default mounting bracket, coil control voltage 24V purchase 100pcs. Special voltage specification products, such as user needs can be special order.

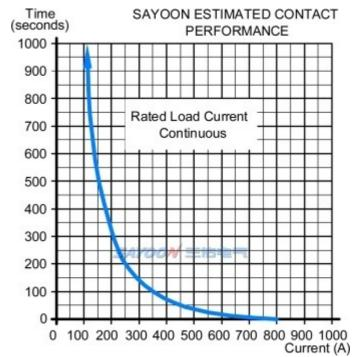
TECHNICAL PARAMETERS

(Version 1.34)

SAYOON Product Type	SR6	
Contact form	1 NO	
Coil Rated voltage (DC V)	6V,12V,24V,36V,48V,60V,72V,84V,120V,150V,220V etc.	
Contact voltage (DC V)	≤80V	
Rated load current of contact 48V circuit (DC-1)	150A	
Typical voltage drop across contacts per 100A	≯80mV	
The cooling pull-in voltage at (20±5) $^\circ\!\mathrm{C}$ (V)	⇒70%	
The cooling drop-out voltage at (20±5) $^\circ\!\mathrm{C}$ (V)	≯35%, ≮ 5%	
Working voltage range of 40 $^\circ\!\!\mathrm{C}$ coil	0.8-1.2Us	
Drop-out time (n/o contacts to open)	20ms	
Pull-in time (n/o contacts to close)	30ms	
Maximum bounce time for contact connection	10ms	
Maximum bounce time for contact disconnection	3ms	
Insulation Resistance	20ΜΩ	
Electric strength to resist	50Hz/60Hz 1000VAC 1minute	
Typical fault currents which can be ruptured	800A/5ms at 48V DC	
Coil power (W)	20-30	
Temperature rise of coil (K)	≤80	
Temperature rise on outgoing terminal (K)	≤65	
Electrical life	20,000 times	
Mechanical life	300,000 times	
Work specification	Intermittent	

LOAD CHARACTERISTIC CURVE





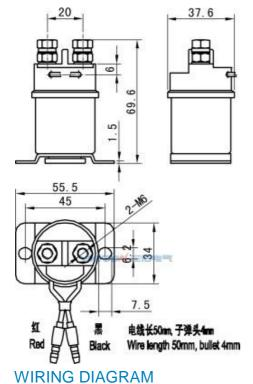
CE FC RoHS

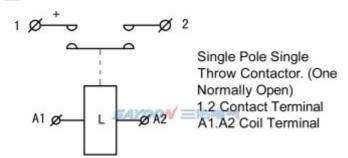
OTHER TECHNICAL PARAMETERS

Contact material	Alloy
Load terminal type	M6 Screw
Coil terminal type	M4 Bullet head
Testing organization certification	CE,FCC

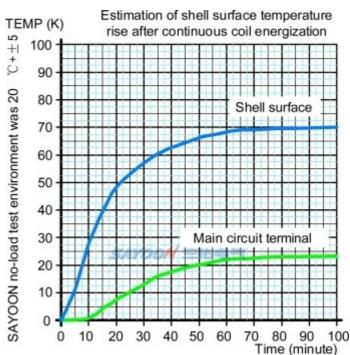
Note:As regarding to the different using environments of customers which requires different focus of the functions, and in order to improve the comprehensive properties of our products, sayoon may adjust the coil parameters, temperature rise and so on. The above parameters are for reference only, For details, please refer to the guidelines for selection and use of the SAYOON DC contactor.

INSTALLATION DIAGRAM





TEMPERATURE RISE CURVE



FEATURES

The product has a normally open contact for short-time, high-current load start-ups and is typically used to drive motor equipment. The products in accordance with the standard of the JB2286-78, JB3974-85, YD / 585-92, YD / T512-92 requirements; the plant and related test unit test, meet the standard requirements, the user use for many years, the maximum to meet user needs, quality and reliable.

CE FC RoHS