











# **DC** Contactor

## SZJ400A DC Contactor



## **USES**

This product have one normally open contact, for electric vehicles, telecommunication equipment, engineering machinery, car batteries, electric forklift trucks, trains, ships, electronic control systems such as uninterruptible power supply.

SZJ	400A	<u>-S</u>	<u>-</u> _	<u>-</u> _	<u>/</u> _
1	2	3	4	5	6

- 1 Product type
- 2 Rated current
- 3 Auxiliary switch: None Without auxiliary switch; S With auxiliary switch
- 4 Mounting bracket type: None M Horizontal (default), E Level Embedded, L (N) Vertical, E1 Level embedded single direction, E2 Level Embedded
- 5 Other function codes
- 6 Coil rated voltage: 6V,12V,24V,36V,48V,60V,72V,84V,120V,150V etc.

#### USE OF THE ENVIRONMENT

ORDER	INSTRU	<b>JCTION</b>

	Contact lead M10 tightening	≯20.5 appropriate	U.N.W.	883g		
Coil lead M4 tightening torque		≯1.2 appropriate	U.G.W.	959g		
	Ambient temperature	-25~+70℃	Package QTY.	20PCS		
	Relative humidity	+20℃ 98%				
Vibration freq. atthe fixed Concussion		3G, 1 $\sim$ 50Hz amplitude 0.5mm	$1{\sim}50$ Hz amplitude 0.5mm			
		(60 $\sim$ 100) time/minute $\sim$	D) time/minute \			
	Altitude	2000m				
Installation direction Random  International protection IP40 (According IEC60947)		Random	Mounting bracket type	None - M Horizontal (default), E Level		
			Embedded, L (N) Vertical, E1 Level embedded single direction, E2 Level			

#### ORDER FORM DESCRIPTION

When ordering, please state the following: name, full model, control coil voltage specification, installation frame type, whether with auxiliary contact, order quantity. For example: DC Contactor SZJ400A/24V 100pcs, indicating the load rated current 400A, without auxiliary contact, default mounting bracket, coil control voltage 24V purchase 100pcs. Special voltage specification products, such as user needs can be special order.









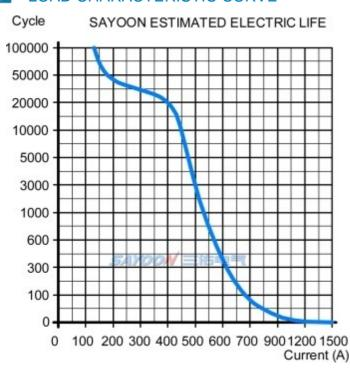


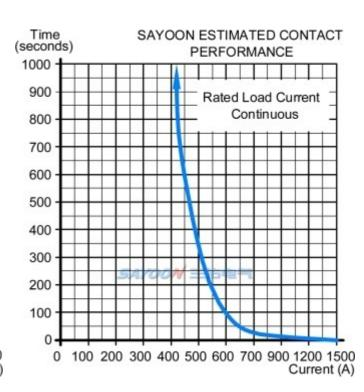
#### **TECHNICAL PARAMETERS**

(Version 2.47)

SAYOON Product Type	SZJ400A
Contact form	1 NO
Coil Rated voltage (DC V)	6V,12V,24V,36V,48V,60V,72V,84V,120V,150V etc.
Contact voltage (DC V)	≤80V
Rated load current of contact 48V circuit (A)	400A
Typical voltage drop across contacts per 100A	≯80mV
The cooling pull-in voltage at (20±5)°C (V)	≯70%
The cooling drop-out voltage at (20±5)℃ (V)	<b>≯40%,</b> ≮5%
Working voltage range of 40°C coil	0.8-1.2Us
Drop-out time (n/o contacts to open)	25ms
Pull-in time (n/o contacts to close)	10ms
Maximum bounce time for contact connection	10ms
Maximum bounce time for contact disconnection	3ms
Insulation resistance	20ΜΩ
Electric strength to resist	50Hz/60Hz 1000VAC 1minute
Typical fault currents which can be ruptured	1500A/5ms at 48V DC
Coil power (W)	Start: 120-170, Keep: 5-11
Temperature rise of coil (K)	≤45
Temperature rise on outgoing terminal (K)	≤65
Electrical life	20,000 times
Mechanical life	300,000 times
Work specification	Continuous

#### LOAD CHARACTERISTIC CURVE















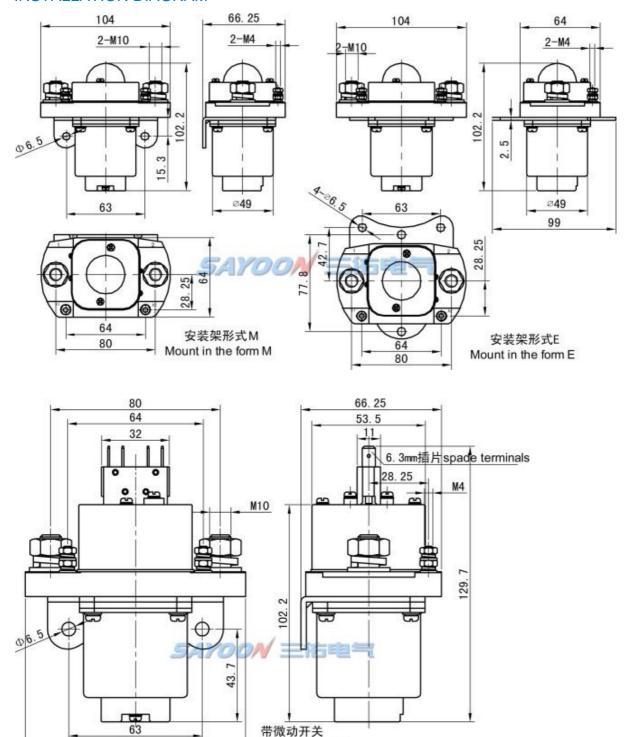


## OTHER TECHNICAL PARAMETERS

Contact material	Ag alloy
Load terminal type	M10 Screw
Coil terminal type	M4 Screw
Auxiliary contact rated load (optional)	2A/48VDC, 5A/24VDC
Testing organization certification	CCC,CE,FCC,RoHS

Note: As regarding to the different using environments of customers which requires different focus of the functions, and in order to improve the comprehensive properties of our products, sayoon may adjust the coil parameters, temperature rise and so on. The above parameters are for reference only, For details, please refer to the guidelines for selection and use of the SAYOON DC contactor.

### **INSTALLATION DIAGRAM**



With micro switch

104

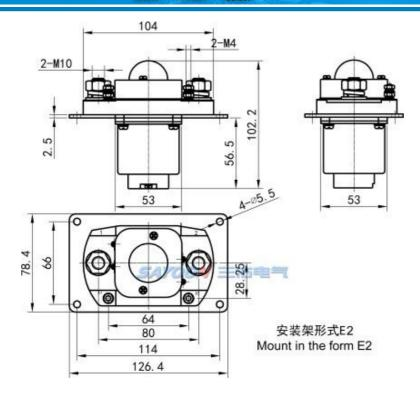




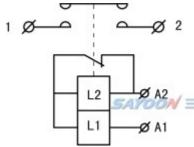






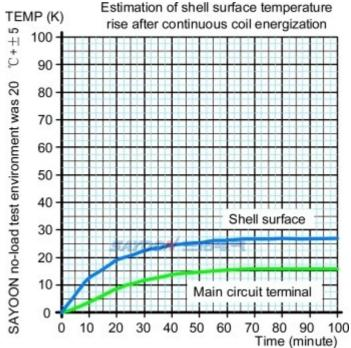


### WIRING DIAGRAM



Single Pole Single Throw Contactor. (One Normally Open) 1.2 Contact Terminal A1.A2 Coil Terminal L1 Take-off the winding L2 keep the winding

#### TEMPERATURE RISE CURVE

















CE FC RoHS



Suitable for electric forklift, battery cars, tractors, excavators, brick machine, cleaning vehicles, automotive air-conditioning, communication power supply, uninterruptible power supply, power supply switches such as electroplating electronic control system control circuit, has the advantages of small volume, large load capacity, long service life, easy maintenance and other characteristics, welcomed by users. The products in accordance with the standard of the JB2286-78, JB3974-85, YD / 585-92, YD / T512-92 requirements; the plant and related test unit test, meet the standard requirements, the user use for many years, the maximum to meet user needs, quality and reliable.

#### 3D NUMERICAL AND MODELING INTERACTIVE DISPLAY

SZJ400A-M: <a href="http://www.sayoon.com/en/v3d/p.html?type=szj400a-m">http://www.sayoon.com/en/v3d/p.html?type=szj400a-m</a>